

RN-038-BE 240604N

Fitting instructions electric wiringkit towbar with 12-N socket up to DIN/ISO norm 1724

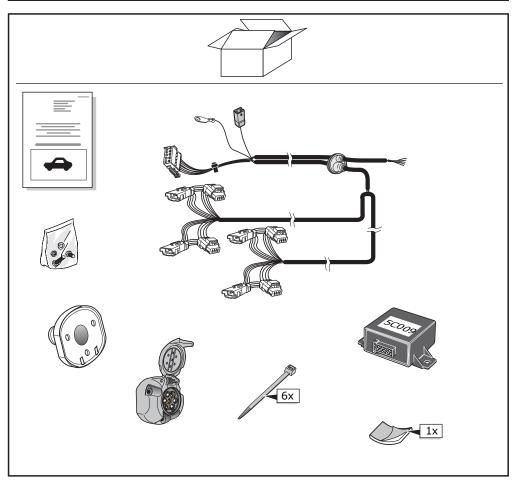


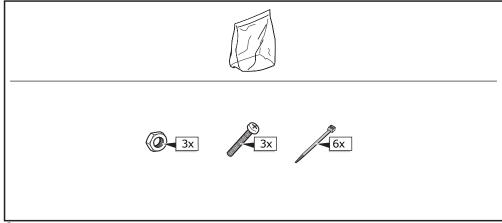
RENAULT MEGANE october 3 & 5 door hatchback 2002-



Part No.: RN-038-BE

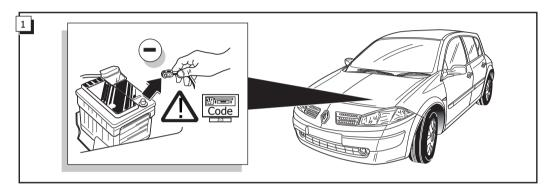
* Part list

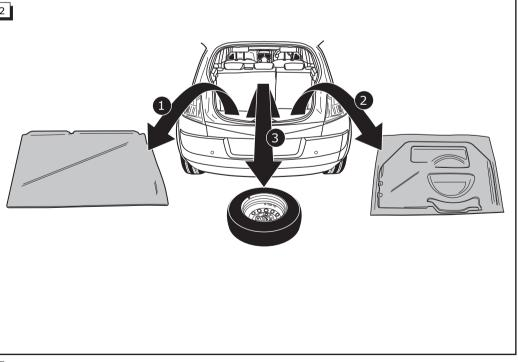




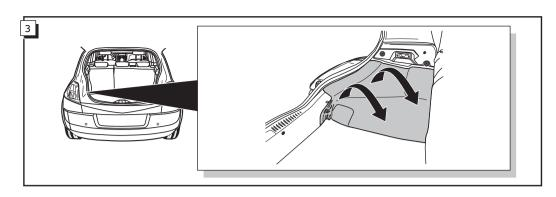
Disclaimer

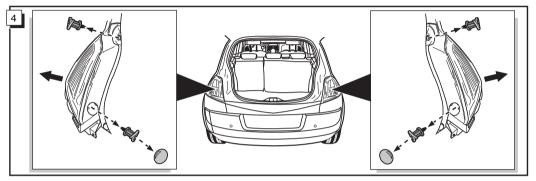
- We would expressly point out that assembly not carried out properly by a competent installer will result in cancellation of any right to damage compensation, in particular those arising by virtue of the product liability act.
- Contents of these kits and their fitting manuals are subject to alteration without notice, please ensure that these instructions are read and fully understood before commencing installation.
- Do not overload circuits; the maximum loads per connection are detailed in this manual.

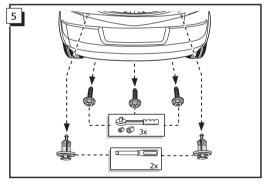


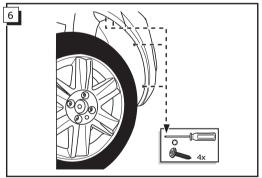


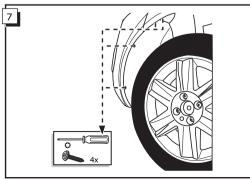
© ECS Electronics B.V. 2004 Pag. 1 RN-038-BE / 240604N © ECS Electronics B.V. 2004 Pag. 1 RN-038-BE / 240604N

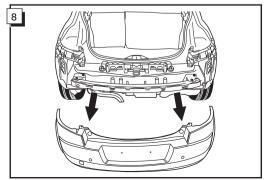








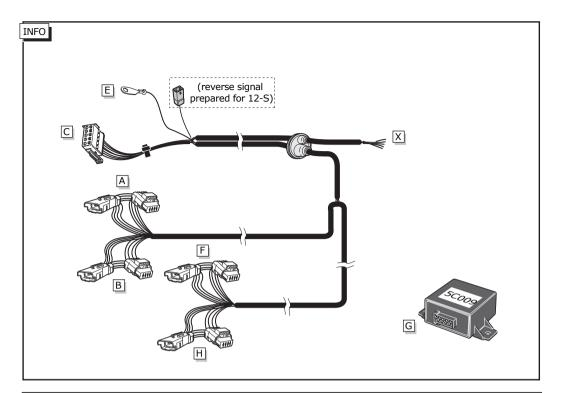


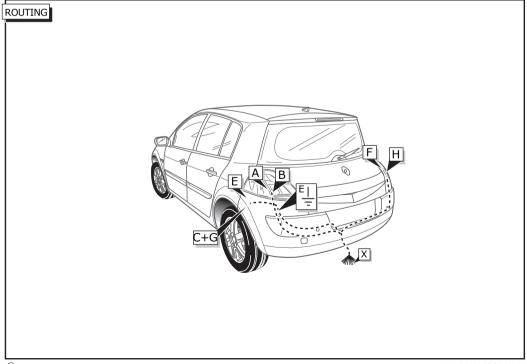


7-pole wiring-harness kit with a C2 module.

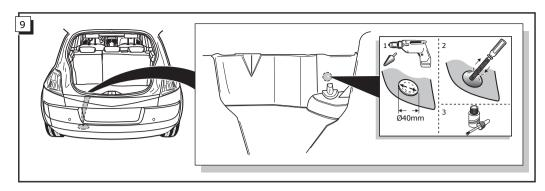
- In this wiring-harness kit, the C2 module is used instead of a flasher relay with a C2 light failure sensor. A defective indicator light of the car or/and caravan/trailer is stated by a quicker flashing of the other indicator light (Following the european directive 76/756/EEC ×4.5.8. and StVZO ×54).
- In order to avoid an overload of the C2 module, a maximum of 21W in indicator flashing lights can be connected on each side.
- The functioning of the C2-module can be tested by connecting the trailer/caravan (or a test-box) and switching on the indicator lights with a removed indicator light. The other indicator lights will flash quicker.

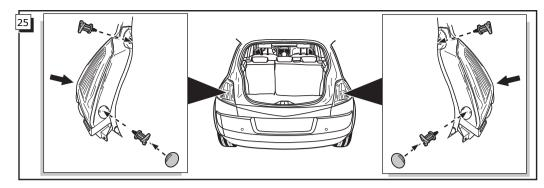
(ATTENTION: a test-box on which only LED's are being used, can not not be used in this case).

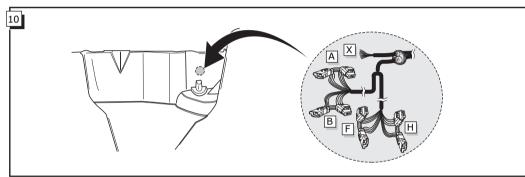


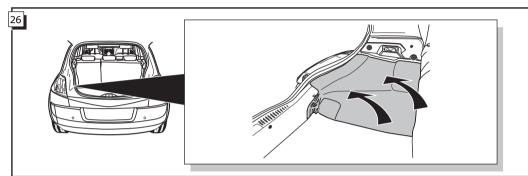


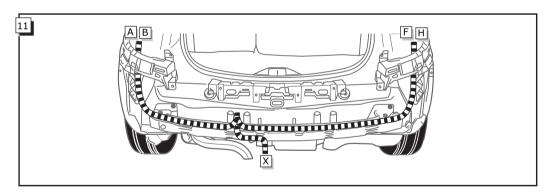
© ECS Electronics B.V. 2004 Pag. 10 RN-038-BE / 240604N © ECS Electronics B.V. 2004




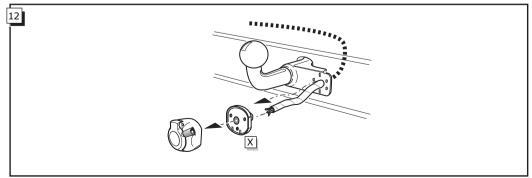


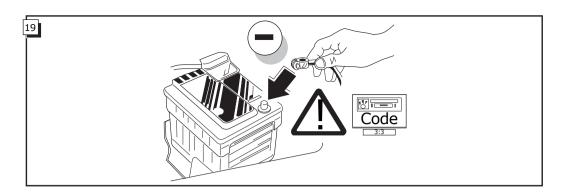








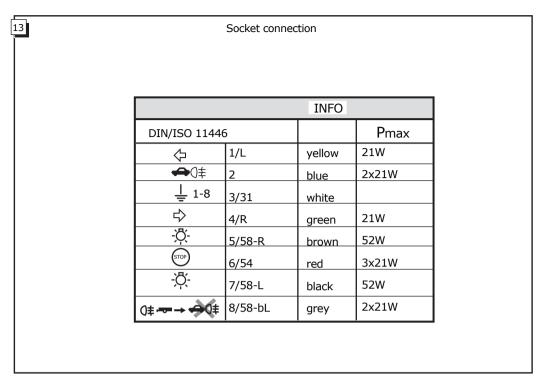


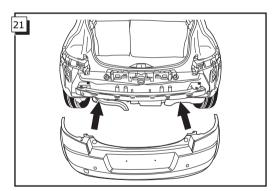


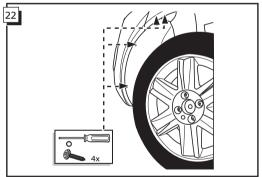
20

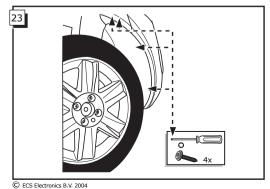
WARNING

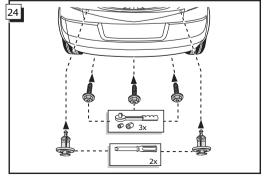
Test all circuit functions with a testbox with the correct power load for each circuit. A testbox on which only LEDs are used can not be used in this case.

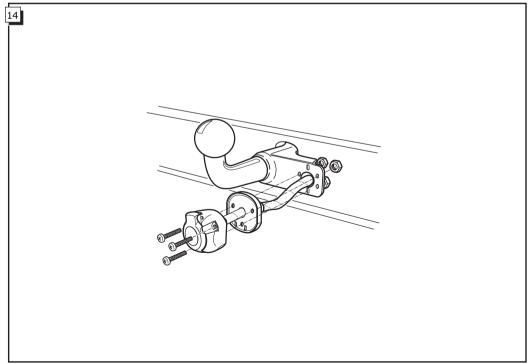












Pag. 8 RN-038-BE / 240604N

© ECS Electronics B.V. 2004 Pag. 5 RN-038-BE / 240604N

